R&S®ESCU ENHANCED SIGNAL CONDITIONING UNIT

Specifications



ROHDE&SCHWARZ

Make ideas real



CONTENTS

Definitions	3
Specifictions	4
Input and Output	6
General data	6
Ordering information	7

Definitions

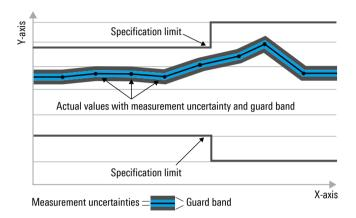
Genera

Product data applies under the following conditions:

- Three hours of storage at ambient temperature
- Specified environmental conditions met
- · Recommended calibration interval adhered to
- · All internal automatic adjustments performed, if applicable

Specifications with limits

Represent warranted product performance by means of a range of values for the specified parameter. These specifications are marked with limiting symbols such as <, \leq , \geq , \pm or descriptions such as maximum, limit of, minimum. Compliance is ensured by testing or is derived from the design. Test limits are narrowed by guard bands to take into account measurement uncertainties, drift and aging, if applicable.



Non-traceable specifications with limits (n. trc.)

Represent product performance that is specified and tested as described under "Specifications with limits" above. However, product performance in this case cannot be warranted due to the lack of measuring equipment traceable to national metrology standards. In this case, measurements are referenced to standards used in the Rohde & Schwarz laboratories.

Specifications without limits

Represent warranted product performance for the specified parameter. These specifications are not specially marked and represent values with no or negligible deviations from the given value, e.g. dimensions or resolution of a setting parameter. Compliance is ensured by design.

Typical data (typ.)

Characterizes product performance by means of representative information for the given parameter. When marked with <, > or as a range, it represents the performance met by approximately 80 % of the instruments at production time. Otherwise, it represents the mean value.

Nominal values (nom.)

Characterize product performance by means of a representative value for the given parameter, e.g. nominal impedance. In contrast to typical data, a statistical evaluation does not take place and the parameter is not tested during production.

Measured values (meas.)

Characterize expected product performance by means of measurement results gained from individual samples.

Uncertainties

Represent limits of measurement uncertainty for a given measurand. Uncertainty is defined with a coverage factor of 2 and has been calculated in line with the rules of the Guide to the Expression of Uncertainty in Measurement (GUM), taking into account environmental conditions, aging, wear and tear.

Device settings and GUI parameters are designated with the format "parameter: value".

Non-traceable specifications with limits, typical data as well as nominal and measured values are not warranted by Rohde & Schwarz.

In line with the 3GPP standard, chip rates are specified in million chips per second (Mcps), whereas bit rates and symbol rates are specified in billion bit per second (Gbps), million bit per second (Mbps), thousand bit per second (kpps), million symbols per second (Msps) or thousand symbols per second (ksps), and sample rates are specified in million samples per second (Msample/s). Gbps, Mcps, Msps, ksps, ksps and Msample/s are not SI units.

Specifictions

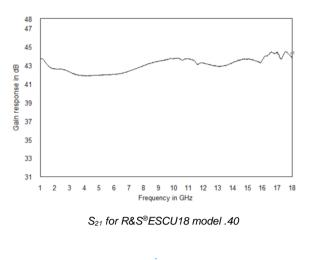
Frequency range	R&S®ESCU08	(30 MHz) ¹ 0.1 GHz to 8 GHz
	R&S®ESCU18	1 GHz to 18 GHz
Gain		
Minimum gain	R&S®ESCU08 (model .21)	≥ 31 dB
	R&S®ESCU08 (model .31)	≥ 39 dB
	R&S®ESCU18 (model .41)	≥ 39 dB
	R&S®ESCU08 (model .20)	≥ 33 dB
	R&S®ESCU08 (model .30)	≥ 41 dB
	R&S®ESCU18 (model .40)	≥ 41 dB
Typical gain	R&S®ESCU08 (model .21)	35 dB
	R&S®ESCU08 (model .31)	43 dB
	R&S®ESCU18 (model .41)	43 dB
	R&S®ESCU08 (model .20)	36 dB
	R&S®ESCU08 (model .30)	44 dB
	R&S®ESCU18 (model .40)	44 dB
Maximum gain	R&S®ESCU08 (model .21)	39 dB
	R&S®ESCU08 (model .31)	47 dB
	R&S®ESCU18 (model .41)	47 dB
	R&S®ESCU08 (model .20)	41 dB
	R&S®ESCU08 (model .30)	49 dB
	R&S®ESCU18 (model .40)	49 dB
Gain flatness	R&S®ESCU08 (models .21/.31),	≤ ±3 dB
	R&S®ESCU18 (model .41)	
	R&S®ESCU08 (models .20/.30)	≤ ±2 dB
	R&S®ESCU18 (model .40)	
Maximum input level (CW) ²	R&S®ESCU08 (models .20/.30/.21/.31),	+15 dBm
	R&S®ESCU18 (models .40/.41)	
P1dB at +23 °C	R&S®ESCU08 (models .21/.31),	≥ 11 dBm
	R&S®ESCU18 (model .41)	
	R&S®ESCU08 (models .20/.30)	≥ 13 dBm
	R&S®ESCU18 (model .40)	
Noise figure ³ at +23 °C	R&S®ESCU08 4 (models .20/.30/.21/.31)	≤ 3.5 dB
	R&S®ESCU18 (models .40/.41)	≤ 4 dB

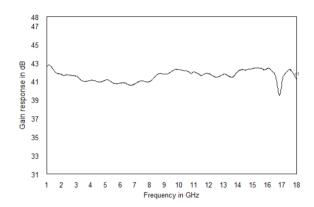
¹ Usable from 30 MHz.

 $^{^2 \}quad \text{Although R\&S} \\ ^{\text{@}}\text{ESCU is designed to allow input level of up to +24 dBm, warranty will be void if input level is > +15 dBm.}$

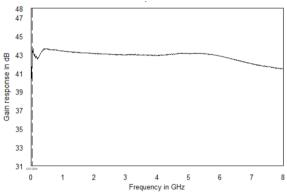
 $^{^{3}\,\,}$ For the statement of conformity, the simple acceptance rule is selected (ref. ILAC-G8:09/2019 Clause 4.2.1)

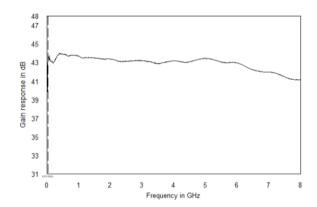
⁴ From 300 MHz.





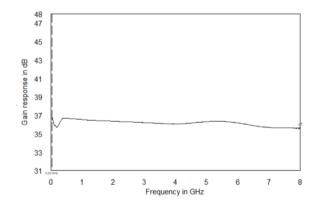
S₂₁ for R&S[®]ESCU18 model .41

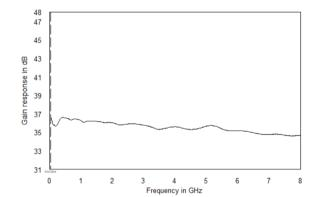




S₂₁ for R&S[®]ESCU08 model .30

S₂₁ for R&S[®]ESCU08 model .31





 S_{21} for R&S[®]ESCU08 model .20

 S_{21} for R&S $^{\! 8}\!ESCU08$ model .21

Input and Output

RF input			
Impedance		50 Ω	
Connector		RPC2.92 (f)	
Input VSWR	R&S®ESCU08, R&S®ESCU18	≤ 2.5:1	
Maximum input level	R&S®ESCU08, R&S®ESCU18	+15 dBm	
RF output			
Impedance		50 Ω	
Connector	R&S®ESCU08, R&S®ESCU18	N type (f)	
	R&S®ESCU-Z01	RPC2.92 (f)	
Output VSWR	R&S®ESCU08, R&S®ESCU18	≤ 2.5:1	
Power supply			
DC input voltage	R&S®ESCU	12 V ± 10 %	
	R&S®ESCU-Z01	12 V ± 10 %	
DC output voltage	R&S®ESCU-Z01	12 V ± 10 %	
Input current	R&S®ESCU08 (models .21 and .31)	0.375 A ± 10 %	
	R&S®ESCU18 (model .41)		
	R&S®ESCU08 (models .20 and .30)	0.355 A ± 10 %	
	R&S®ESCU18 (model .40)		
Connector		barrel type (2.1 mm)	

General data

Temperature Damp heat	operating temperature range	0 °C to +55 °C
Damp heat		
		+25 °C/+55 °C, 95 % rel. humidity, cyclic; in line with EN 60068-2-30 for damp heat, cyclic temperature variation and EN 60068-2-78 for damp heat, constant temperature
Mechanical resistance		
Vibration	sinusoidal	5 Hz to 55 Hz, 0.3 mm amplitude const., 55 Hz to 150 Hz, 0.5 g const., in line with EN 60068-2-6
	random	8 Hz to 650 Hz, acceleration 1.9 g RMS, in line with EN 60068-2-64
Shock		40 g shock spectrum, in line with MIL-STD 810G, method No. 516.6, procedure I
Power rating (GSM40A12-P1JRS)	input specifications	100 V to 240 V AC, 50 Hz/60 Hz, 1.0 A to 0.5 A
	output specifications	12 V, 3.34 A, max. 40 W
	operating temperature range	0 °C to +55 °C
	storage temperature range	−40 °C to +85 °C
	test mark	KC mark
Power consumption	R&S®ESCU08 (models .21/.31) RSS®ESCU18 (model .41)	4.5 W (meas.)
	R&S®ESCU08 (models .20/.30) RSS®ESCU18 (model .40)	4.2 W (meas.)
Product conformity		
Electromagnetic compatibility	in line with EMC Directive 2004/30/EU	• EN 61326-1
		• EN 61326-2-1
		• EN 55011 (class B)
		• EN 61000-3-2
		• EN 61000-3-3
Electrical safety	in line with Low Voltage Directive 2014/35/EU	EN 61010-1
	USA	UL 61010-1
	Canada	CAN/CSA-C22.2 No. 61010-1
Calibration interval	recommended	12 months
Dimensions (W × H × D)	R&S®ESCU08, R&S®ESCU18	70 mm × 52.5 mm × 96.5 mm
, ,	,	$(2.8 \text{ in} \times 2.1 \text{ in} \times 3.8 \text{ in})$
	R&S®ESCU-Z01	69 mm x 32 mm x 113 mm
		(2.8 in × 1.3 in × 4.4 in)
Weight	R&S®ESCU08, R&S®ESCU18	461 g (1 lb)
	R&S®ESCU-Z01	300 g (0.66 lb)

Ordering information

Designation	Туре	Order No.	
Bias unit version			
0.1 GHz to 8 GHz enhanced signal conditioning unit with	R&S®ESCU08	5602.9825.21	
R&S®ESCU-Z01 bias unit, 31 dB minimum gain, including AC adapter			
0.1 GHz to 8 GHz enhanced signal conditioning unit with	R&S®ESCU08	5602.9825.31	
R&S®ESCU-Z01 bias unit, 39 dB minimum gain, including AC adapter			
1 GHz to 18 GHz enhanced signal conditioning unit with	R&S®ESCU18	5602.9825.41	
R&S®ESCU-Z01 bias unit, 39 dB minimum gain, including AC adapter			
DC power supply version			
0.1 GHz to 8 GHz enhanced signal conditioning unit with DC jack,	R&S®ESCU08	5602.9825.20	
33 dB minimum gain, including AC adapter			
0.1 GHz to 8 GHz enhanced signal conditioning unit with DC jack,	R&S®ESCU08	5602.9825.30	
41 dB minimum gain, including AC adapter			
1 GHz to 18 GHz enhanced signal conditioning unit with DC jack,	R&S®ESCU18	5602.9825.40	
41 dB minimum gain, including AC adapter			
Accessories			
19" rackmount adapter 1 HU, for a single R&S®ESCU-Z01 bias unit	R&S®ESCU-ZZA	5602.9060.00	
Mounting bracket to attach the R&S®ESCU to the R&S®UAS universal	R&S®ESCU-Z10	5602.9760.00	
antenna stand with the R&S®HF907 horn antenna			
Contact your local Rohde & Schwarz sales office for R&S®ESCU mounting kits supporting the attachment of other antenna types to			

the R&S®UAS universal antenna stand.

Service options		
Extended warranty, one year	R&S®WE1	Contact your local
Extended warranty, two years	R&S®WE2	Rohde & Schwarz sales
Extended warranty, three years	R&S®WE3	office.
Extended warranty, four years	R&S®WE4	
Extended warranty with calibration coverage, one year	R&S®CW1	
Extended warranty with calibration coverage, two years	R&S®CW2	
Extended warranty with calibration coverage, three years	R&S®CW3	
Extended warranty with calibration coverage, four years	R&S®CW4	
Extended warranty with accredited calibration coverage, one year	R&S®AW1	
Extended warranty with accredited calibration coverage, two years	R&S®AW2	
Extended warranty with accredited calibration coverage, three years	R&S®AW3	
Extended warranty with accredited calibration coverage, four years	R&S®AW4	

Extended warranty with a term of one to four years (WE1 to WE4)

Repairs carried out during the contract term are free of charge ⁵. Necessary calibration and adjustments carried out during repairs are also covered.

Extended warranty with calibration (CW1 to CW4)

Enhance your extended warranty by adding calibration coverage at a package price. This package ensures that your Rohde & Schwarz product is regularly calibrated, inspected and maintained during the term of the contract. It includes all repairs 5 and calibration at the recommended intervals as well as any calibration carried out during repairs or option upgrades.

Extended warranty with accredited calibration (AW1 to AW4)

Enhance your extended warranty by adding accredited calibration coverage at a package price. This package ensures that your Rohde & Schwarz product is regularly calibrated under accreditation, inspected and maintained during the term of the contract. It includes all repairs and accredited calibration at the recommended intervals as well as any accredited calibration carried out during repairs or option upgrades.

⁵ Excluding defects caused by incorrect operation or handling and force majeure. Wear-and-tear parts are not included.

Service at Rohde & Schwarz You're in great hands

- ➤ Worldwide
- ▶ Local and personalized

- Customized and flexibleUncompromising qualityLong-term dependability

Rohde & Schwarz

The Rohde&Schwarz technology group is among the trailblazers when it comes to paving the way for a safer and connected world with its leading solutions in test&measurement, technology systems and networks&cybersecurity. Founded 90 years ago, the group is a reliable partner for industry and government customers around the globe. The independent company is headquartered in Munich, Germany and has an extensive sales and service network with locations in more than 70 countries.

www.rohde-schwarz.com

Sustainable product design

- ► Environmental compatibility and eco-footprint
- ► Energy efficiency and low emissions
- ► Longevity and optimized total cost of ownership

Certified Quality Management ISO 9001

Certified Environmental Management

ISO 14001

Rohde & Schwarz training

www.training.rohde-schwarz.com

Rohde & Schwarz customer support

www.rohde-schwarz.com/support



