
RPG ZRXxxx MILLIMETERWAVE RECEIVER

Specifications



CONTENTS

efinitionsefinitions	3
eneral information	
pecifications	
Test port	
Local oscillator input (LO IN)	6
Measurement output (MEAS OUT)	6
USB connector	6
Power supply input (POWER SUPPLY)	6
System characteristics	.
eneral data	\$

Definitions

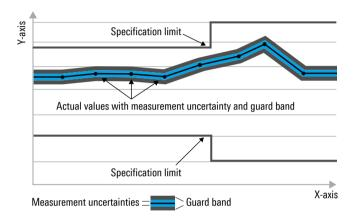
General

Product data applies under the following conditions:

- Three hours storage at ambient temperature followed by 30 minutes warm-up operation
- Specified environmental conditions met
- · Recommended calibration interval adhered to
- All internal automatic adjustments performed, if applicable

Specifications with limits

Represent warranted product performance by means of a range of values for the specified parameter. These specifications are marked with limiting symbols such as <, \leq , \geq , \pm , or descriptions such as maximum, limit of, minimum. Compliance is ensured by testing or is derived from the design. Test limits are narrowed by guard bands to take into account measurement uncertainties, drift and aging, if applicable.



Non-traceable specifications with limits (n. trc.)

Represent product performance that is specified and tested as described under "Specifications with limits" above. However, product performance in this case cannot be warranted due to the lack of measuring equipment traceable to national metrology standards. In this case, measurements are referenced to standards used in the Rohde & Schwarz laboratories.

Specifications without limits

Represent warranted product performance for the specified parameter. These specifications are not specially marked and represent values with no or negligible deviations from the given value (e.g. dimensions or resolution of a setting parameter). Compliance is ensured by design.

Typical data (typ.)

Characterizes product performance by means of representative information for the given parameter. When marked with <, > or as a range, it represents the performance met by approximately 80 % of the instruments at production time. Otherwise, it represents the mean value.

Nominal values (nom.)

Characterize product performance by means of a representative value for the given parameter (e.g. nominal impedance). In contrast to typical data, a statistical evaluation does not take place and the parameter is not tested during production.

Measured values (meas.)

Characterize expected product performance by means of measurement results gained from individual samples.

Uncertainties

Represent limits of measurement uncertainty for a given measurand. Uncertainty is defined with a coverage factor of 2 and has been calculated in line with the rules of the Guide to the Expression of Uncertainty in Measurement (GUM), taking into account environmental conditions, aging, wear and tear.

Device settings and GUI parameters are designated with the format "parameter: value".

Non-traceable specifications with limits, typical data as well as nominal and measured values are not warranted by Rohde & Schwarz.

General information

The RPG ZRXxxx millimeterwave receivers facilitate measurements in the millimeterwave frequency range with the following vector network analyzers (with appropriate options):

- R&S®ZNA26, R&S®ZNA43, R&S®ZNA50 and R&S®ZNA67 with two and four ports
- R&S®ZVA24, R&S®ZVA40, R&S®ZVA50 and R&S®ZVA67 with four ports
- R&S®ZVT20 with at least four ports

The RPG ZRXxxx millimeterwave receivers are available for the frequency bands from:

```
60 GHz to 90 GHz
75 GHz to 110 GHz
90 GHz to 140 GHz
110 GHz to 170 GHz
140 GHz to 220 GHz
170 GHz to 260 GHz
220 GHz to 330 GHz
260 GHz to 400 GHz
330 GHz to 500 GHz
500 GHz to 170 GHz
(RPG ZRX170)
(RPG ZRX220)
(RPG ZRX220)
(RPG ZRX330)
(RPG ZRX400)
(RPG ZRX400)
(RPG ZRX500)
(RPG ZRX500)
(RPG ZRX750)
(RPG ZRX750)
(RPG ZRX1100)
```

The RPG ZRXxxx millimeterwave receivers come with the following accessories:

- Hex ball driver
- Two coaxial cables with SMA connectors for the reference and measurement output signals
- Waveguide-to-waveguide adapter (test port adapter, factory mounted)
- Fixed attenuator with adjusted attenuation ¹
- DC cable and USB cable
- · Waveguide flange screws and dowel pins
- Documentation

The RPG ZRXxxx millimeterwave receivers must be operated with the R&S®ZCPS power supply module (available as an option; one module supplies two converters).

¹ Except RPG ZRX750 and RPG ZRX1100.

Specifications

Test port

Frequency range	RPG ZRX90	60 GHz to 90 GHz
r requestoy range	RPG ZRX110	75 GHz to 110 GHz
	RPG ZRX140	90 GHz to 140 GHz
	RPG ZRX170	110 GHz to 170 GHz
	RPG ZRX220	140 GHz to 220 GHz
	RPG ZRX260	170 GHz to 260 GHz
	RPG ZRX330	220 GHz to 330 GHz
	RPG ZRX400	260 GHz to 400 GHz
	RPG ZRX500	330 GHz to 500 GHz
	RPG ZRX750	500 GHz to 750 GHz
	RPG ZRX1100	750 GHz to 1100 GHz
Waveguide designator	RPG ZRX90	WR-12
ganae avaignate	RPG ZRX110	WM-2546 (WR-10)
	RPG ZRX140	WM-2032 (WR-8)
	RPG ZRX170	WM-1651 (WR-6.5)
	RPG ZRX220	WM-1295 (WR-5.1)
	RPG ZRX260	WM-1092 (WR-4.3)
	RPG ZRX330	WM-864 (WR-3.4)
	RPG ZRX400	WM-710
	RPG ZRX500	WM-570
	RPG ZRX750	WM-380
	RPG ZRX1100	WM-250
Connector type	RPG ZRX90	Rohde & Schwarz precision waveguide
(anti cocking flange)	RPG ZRX110	flange (compatible with UG-387/U-M and
(and oboding hange)	RPG ZRX140	IEEE1785.2)
	RPG ZRX170	12221700.2)
	RPG ZRX220	
	RPG ZRX260	
	RPG ZRX330	
	RPG ZRX400	
	RPG ZRX500	
	RPG ZRX750	
	RPG ZRX1100	
Damage level	RPG ZRX90	10 dBm
Damage level	RPG ZRX110	10 dBiii
	RPG ZRX140	
	RPG ZRX170	
	RPG ZRX220	
	RPG ZRX260	
	RPG ZRX330	0 dBm
	RPG ZRX400	U UBIII
	RPG ZRX500	
	RPG ZRX750	
	RPG ZRX1100	
Compression level (P1dB)	RPG ZRX90	_5 dBm
Compression lever (F rdb)	RPG ZRX110	_3 dBiii
	RPG ZRX110	
	RPG ZRX140	
	RPG ZRX220	
	RPG ZRX260	
	RPG ZRX330	
	RPG ZRX400	
	RPG ZRX500	
	RPG ZRX750	
	RPG ZRX1100	

Attenuation of fixed attenuator	RPG ZRX90	30 dB (typ.)
	RPG ZRX110	34 dB (typ.)
	RPG ZRX140	30 dB (typ.)
	RPG ZRX170	30 dB (typ.)
	RPG ZRX220	20 dB (typ.)
	RPG ZRX260	20 dB (typ.)
	RPG ZRX330	13 dB (typ.)
	RPG ZRX400	15 dB (typ.)
	RPG ZRX500	10 dB (typ.)
	RPG ZRX750	10 dB (typ.)
	RPG ZRX1100	10 dB (typ.)

Local oscillator input (LO IN)

Connector type		2.92 mm, female	
Frequency range and multiplication factor	RPG ZRX90	15.000 GHz to 22.500 GHz	× 4
	RPG ZRX110	9.375 GHz to 13.750 GHz	× 8
	RPG ZRX140	11.250 GHz to 17.500 GHz	× 8
	RPG ZRX170	11.000 GHz to 17.000 GHz	× 10
	RPG ZRX220	11.667 GHz to 18.333 GHz	× 12
	RPG ZRX260	14.166 GHz to 21.666 GHz	× 12
	RPG ZRX330	9.166 GHz to 13.750 GHz	× 24
	RPG ZRX400	13.000 GHz to 20.000 GHz	× 20
	RPG ZRX500	13.750 GHz to 20.833 GHz	× 24
	RPG ZRX750	13.888 GHz to 20.833 GHz	× 36
	RPG ZRX1100	15.625 GHz to 22.916 GHz	× 48
Input power range		+7 dBm (typ.)	

Measurement output (MEAS OUT)

Connector type	SMA, female
Frequency range	5 MHz to 2900 MHz

USB connector

Connector type	USB, type B

Power supply input (POWER SUPPLY)

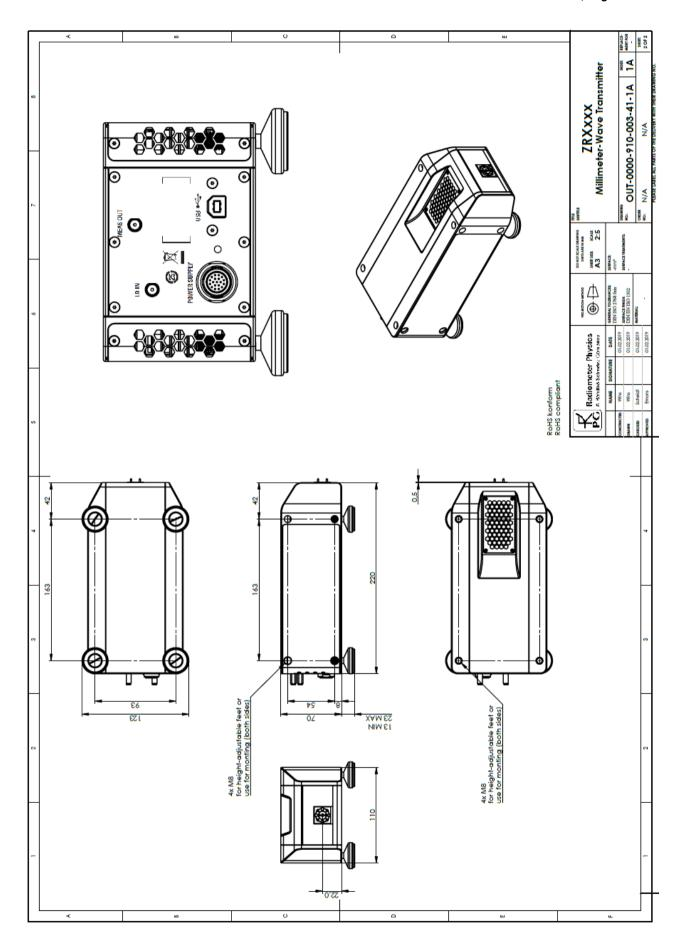
Connector type	RPG ZRX90	ODU MINI-SNAP® 19-pin miniature
	RPG ZRX110	circular connector with push-pull locking
	RPG ZRX140	
	RPG ZRX170	
	RPG ZRX220	
	RPG ZRX260	
	RPG ZRX330	
	RPG ZRX400	
	RPG ZRX500	
	RPG ZRX750	
	RPG ZRX1100	
Power consumption	RPG ZRX90	6 W
	RPG ZRX110	6 W
	RPG ZRX140	6 W
	RPG ZRX170	6 W
	RPG ZRX220	6 W
	RPG ZRX260	6 W
	RPG ZRX330	10 W
	RPG ZRX400	8 W
	RPG ZRX500	16 W
	RPG ZRX750	10 W
	RPG ZRX1100	10 W

System characteristics

IF gain	RPG ZRX90	13 dB	
ii gaiii	RPG ZRX110	13 dB	
	RPG ZRX140	13 dB	
	RPG ZRX170	28 dB	
	RPG ZRX220	13 dB	
	RPG ZRX260	13 dB	
		18 dB	
	RPG ZRX330		
	RPG ZRX400 RPG ZRX500	33 dB 26 dB	
	RPG ZRX500		
		28 dB	
Conversion loss	RPG ZRX1100 RPG ZRX90	60 dB	
Conversion loss	RPG ZRX110	12 dB (typ.) 10 dB (typ.)	
	RPG ZRX110	10 dB (typ.)	
	RPG ZRX170	22 dB (typ.)	
	RPG ZRX220	11 dB (typ.)	
	RPG ZRX260	12 dB (typ.)	
	RPG ZRX330	15 dB (typ.)	
	RPG ZRX400	30 dB (typ.)	
	RPG ZRX500	22 dB (typ.)	
	RPG ZRX750	35 dB (typ.)	
VOMB	RPG ZRX1100	55 dB (typ.)	
VSWR	RPG ZRX90	1.4 : 1 (typ.)	
	RPG ZRX110	1.4 : 1 (typ.)	
	RPG ZRX140	1.4 : 1 (typ.)	
	RPG ZRX170	1.4 : 1 (typ.)	
	RPG ZRX220	1.4 : 1 (typ.)	
	RPG ZRX260	3.5 : 1 (typ.)	
	RPG ZRX330	3.5 : 1 (typ.)	
	RPG ZRX400	3.5 : 1 (typ.)	
	RPG ZRX500	3.5 : 1 (typ.)	
	RPG ZRX750	3.5 : 1 (typ.)	
	RPG ZRX1100	3.5 : 1 (typ.)	
Dynamic range (with attenuation)	RPG ZRX75	> 95 dB, 110 dB (typ.)	
	RPG ZRX90	> 110 dB, 120 dB (typ.)	
	RPG ZRX110	> 110 dB, 120 dB (typ.)	
	RPG ZRX140	> 105 dB, 115 dB (typ.)	
	RPG ZRX170	> 90 dB, 105 dB (typ.)	
	RPG ZRX220	> 100 dB, 120 dB (typ.)	
	RPG ZRX260	> 100 dB, 110 dB (typ.)	
	RPG ZRX330	> 100 dB, 115 dB (typ.)	
	RPG ZRX400	> 70 dB, 95 dB (typ.)	
	RPG ZRX500	> 85 dB, 105 dB (typ.)	
	RPG ZRX750	> 80 dB, 95 dB (typ.)	
	RPG ZRX1100	> 60 dB, 75 dB (typ.)	
Dynamic range (without attenuation)	the system characteristics are measured at 10 Hz bandwidth with R&S®ZCxxx millimeterwave converters		
	RPG ZRX90	> 140 dB, 150 dB (typ.)	
	RPG ZRX110	> 140 dB, 150 dB (typ.)	
	RPG ZRX140	> 135 dB, 145 dB (typ.)	
	RPG ZRX170	> 133 dB, 143 dB (typ.)	
	RPG ZRX220	> 120 dB, 140 dB (typ.)	
	RPG ZRX260	> 120 dB, 140 dB (typ.)	
	RPG ZRX330	> 120 dB, 130 dB (typ.)	
	RPG ZRX330	> 113 dB, 126 dB (typ.)	
	RPG ZRX500 RPG ZRX750	> 95 dB, 115 dB (typ.)	
	RPG ZRX/100	> 90 dB, 105 dB (typ.)	
	NI O ZNATIOU	> 70 dB, 85 dB (typ.)	

General data

Environmental conditions		
Temperature loading	operating temperature range	+18 °C to +28 °C
	permissible temperature range	+5 °C to +40 °C
	storage temperature range	-40 °C to +70 °C
		in line with IEC 60068-2-1 and
		IEC 60068-2-2
Damp heat		+40 °C at 80 % rel. humidity,
		in line with IEC 60068-2-30
Altitude	permissible altitude	3000 m (9843 ft)
Mechanical resistance		
Vibration	sinusoidal	5 Hz to 150 Hz,
		in line with IEC 60068-2-6
	random	10 Hz to 300 Hz,
		in line with IEC 60068-2-64
Shock		40 g shock spectrum,
		in line with MIL-STD-810, method 516,
		procedure I
Dimensions and weight		
Dimensions (W \times H \times D)	without protruding coupler and test port	123 mm × 88.38 mm × 322.5 mm
	adapter, with feet height adjusted to	$(4.84 \text{ in} \times 3.48 \text{ in} \times 12.70 \text{ in})$
	12.1 mm (0.5 in)	
	without protruding coupler and test port	123 mm × 88.38 mm × 262.5 mm
	adapter, with feet height adjusted to	$(4.84 \text{ in} \times 3.48 \text{ in} \times 10.33 \text{ in})$
	12.1 mm (0.5 in)	
Feet height	user-adjustable,	12.1 mm to 29.1 mm
	alternatively 3 or 4 feet	(0.5 in to 1.1 in)
Weight		3 kg (7 lb)
Shipping weight		5 kg (11 lb)



Ordering information

Designation	Туре	Order No.
Millimeterwave receiver, WR-12	RPG ZRX90	3658.5368.02
Millimeterwave receiver, WM-2546	RPG ZRX110	3637.1511.02
Millimeterwave receiver, WM-2032	RPG ZRX140	3637.1528.02
Millimeterwave receiver, WM-1651	RPG ZRX170	3622.0737.02
Millimeterwave receiver, WM1295	RPG ZRX220	3622.0743.02
Millimeterwave receiver, WM-1092	RPG ZRX260	3622.0750.02
Millimeterwave receiver, WM-864	RPG ZRX330	3622.0772.02
Millimeterwave receiver, WM-710	RPG ZRX400	3658.5374.02
Millimeterwave receiver, WM-570	RPG ZRX500	3622.0772.02
Millimeterwave receiver, WM-380	RPG ZRX750	3658.5745.02
Millimeterwave receiver, WM-250	RPG ZRX1100	3658.5868.02
Converter set transport case	R&S®ZCSTC	1323.7730.00
Converter set transport case Converter power supply (supplies two converters)	R&S®ZCPS	1325.6101.02
Long cable for R&S®ZCPS (length: 160 cm, 40 cm longer than	R&S®ZCPSC	1323.7952.00
the standard DC connection cable delivered with each	Ras ZUPSU	1323.7932.00
Converter) Test coble 3.5 mm (f) to 3.5 mm (m) length; 010 mm	R&S®ZV-Z193	1306 4520 36
Test cable, 3.5 mm (f) to 3.5 mm (m), length: 910 mm	NOO 27-7183	1306.4520.36
(two cables per converter required) Test cable, 2.92 mm (f) to 2.92 mm (m), length: 910 mm	D 0 CR7\/ 740F	1206 4526 26
	R&S®ZV-Z195	1306.4536.36
(two cables per converter required)	DD0 14/D40	1007 7700 10 (''') (
Waveguide calibration kit WR-12,	RPG WR12	1307.7700.10 (without sliding match)
compatible with RPG ZRX90	D0000000000000000000000000000000000000	1307.7700.11 (with sliding match)
Waveguide calibration kit WR-10,	R&S®ZV-WR10	1307.7100.10
compatible with RPG ZRX110	D 0 0071 / 14/D 00	1007 7000 10
Waveguide calibration kit WR-08,	R&S®ZV-WR08	1307.7900.10
compatible with RPG ZRX140		
Waveguide calibration kit WR-06,	R&S®ZV-WR06	1311.8807.10
compatible with RPG ZRX170		
Waveguide calibration kit WR-05,	R&S®ZV-WR05	1307.8106.10
compatible with RPG ZRX220		
Waveguide calibration kit WR-03,	R&S®ZV-WR03	1307.7300.30
compatible with RPG ZRX330		
Waveguide calibration kit WM-710,	RPG ZCWM-710	1339.4070.02
compatible with RPG ZRX400		
Waveguide calibration kit WM-570,	RPG ZCWM-570	1322.3099.10 (without sliding match)
compatible with RPG ZRX500		
Waveguide calibration kit WM-380,	RPG ZCWM-380	1322.3101.02 (without sliding match)
compatible with RPG ZRX750		
Waveguide calibration kit WM-250,	RPG ZCWM-250	1322.3118.02 (without sliding match)
compatible with RPG ZRX1100		
Converter control software	R&S®ZVA-K8	1307.7022.02
Adapter kit, including a power divider and two right angle	R&S®ZCAK	1323.7746.24
SMA (m/m) adapters (required if R&S®ZVA24 model. 28 or		
R&S®ZVA40 model. 48 (VNAs with four sources) is used)		
Adapter kit, including four 1.85 mm (f) to 2.92 mm (m) adapters	R&S®ZCAK	1323.7746.50
and four 1.85 mm (m) to 2.92 mm (f) adapters (required if		
R&S®ZVA50 is used)		
Adapter kit, including a power divider, two right angle	R&S®ZCAK	1323.7746.67
SMA (m/m) adapters, three 1.85 mm (f) to 2.92 mm (m) adapters		
and four 1.85 mm (m) to 2.92 mm (f) adapters (required if		
R&S®ZVA67 is used)		
Torque wrench, for waveguide flange screws	R&S®ZV-Z1000	1314.5467.02
Angled wrench, for waveguide flange screws	R&S®ZCAW	1175.1960.00
Angled torque wrench, for waveguide flange screws	R&S®ZCTW	1175.2014.02

Service options		
Extended warranty, one year	R&S®WE1	Please contact your local
Extended warranty, two years	R&S®WE2	Rohde & Schwarz sales
Extended warranty, three years	R&S®WE3	office.
Extended warranty, four years	R&S®WE4	

Extended warranty with a term of one to four years (WE1 to WE4)

Repairs carried out during the contract term are free of charge ². Necessary calibration and adjustments carried out during repairs are also covered.

This product was manufactured for Rohde & Schwarz by: RPG-Radiometer Physics GmbH, Werner-von-Siemens-Str. 4, 53340 Meckenheim, Germany

² Excluding defects caused by incorrect operation or handling and force majeure. Wear-and-tear parts are not included.

Service that adds value

- Local and personalized
 Customized and flexible
 Uncompromising quality
 Long-term dependability

Rohde & Schwarz

The Rohde&Schwarz technology group is among the trailblazers when it comes to paving the way for a safer and connected world with its leading solutions in test&measurement, technology systems, and networks&cybersecurity. Founded more than 85 years ago, the group is a reliable partner for industry and government customers around the globe. The independent company is headquartered in Munich, Germany and has an extensive sales and service network with locations in more than 70 countries.

www.rohde-schwarz.com

Sustainable product design

- ► Environmental compatibility and eco-footprint
- ► Energy efficiency and low emissions
- Longevity and optimized total cost of ownership

Rohde & Schwarz training

www.training.rohde-schwarz.com

Rohde & Schwarz customer support

www.rohde-schwarz.com/support



